

Residual Chlorine Meter Model RC-31P







A portable, easy to use solution for field-measurement of Residual Chlorine

Features

No Reagents Required

Polarographic method enables measurement to be carried out easily without the need for reagent treatment and management. This reduces operating costs compared to using DPD method for measurements. It also allows more stable measurements without the human errors associated with colorimetric measurements.

Waterproof Construction

Meter is constructed to IP 67 standards and can withstand complete immersion into water (1m for 30 minutes). Provides worry free operation in outdoor environments.

ISO Validation Functions

The instrument includes time functions and internal storage of 1000 measurement results. The electrode sensor stores model, serial number, calibration value, alignment coefficient in an internal memory chip. This data is automatically downloaded to the meter when the electrode is connected.

RS232 Output

Stored data can be printed using a separately available printer or data can be sent to other peripherals such as personal computers etc. for further statistical manipulation.

Continuous Measurement Option

Continuous measurement operation is possible (Model RC-31P-F only). A beads cleaning kit (OIZ00005) is available as standard accessory. The measurement mode must be changed to real time (continuous measurement not possible in auto-hold mode).

Container and Throw-in Sensor Type (Model RC-31P-F)

Measurement is performed after collecting sample in the container or by tossing the float type sensor into the water and commences after the ENTER/HOLD button is pressed. The use of a beads cleaning system allows continuous measurements to be performed (Contact DKK-TOA with details of your application for this usage).





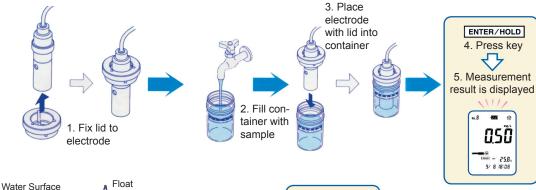
WATER

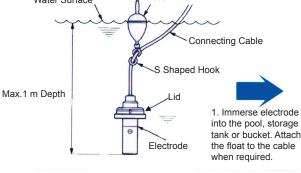


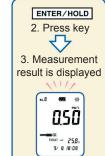




Example of sensor with beads cleaning kit. This is used for continuous measurement applications.







* Attachment of float ASSY permits measurement at a constant depth of water.

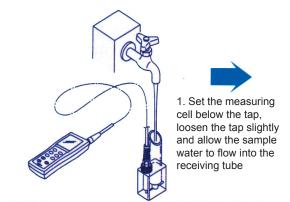
Not Suitable for turbulent flow (such as jacuzzi etc.). In these cases, please use the container method described above.

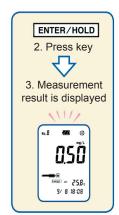
Flowing Sensor Type (RC-31P-Q)

The water to be sampled flows continuously through the sampling cell. An orifice outlet controls the flow rate across the sensor at a constant rate (excess flow overflows out of the top of the cell). Measurement commences after the ENTER/HOLD button is pressed.









Measurement Conditions

| Item | RC-31P-F RC-31P-Q | | |
|--------------------------|--|---|--|
| рН | 5.8~8.0 | | |
| Conductivity | Minimum 8 mS/m < See NOTE 1 below > Minimum 8 mS | | |
| Isocyanuric Acid Present | < See NOTE 1 below > | < See NOTE 1 below > Measurement not feasible | |

NOTE 1

If measuring sample of conductivity 8~12 mS/m or sample containing isocyanuric acid, please use beads polishing kit for sensor. NOTE 2:

We do not recommend using this instrument with strong acid or alkali samples, sewage or high temperature boiler feed water. Ground water samples may contain combined chlorides causing a positive error of up to 25%. If in doubt consult DKK-TOA before purchase.

Notes

- There are certain conditions required for pH, conductivity and temperature of the sample. Please refer to the specifications for details.
- The meter is aligned with DPD method at the factory prior to shipment. However, the alignment may have shifted prior to use. Please align the meter with DPD method (test kit included as standard accessories) or other reference measuring method prior to using for the first time and on a regular basis thereafter.
- If you are measuring samples of two different water qualities or sources, we recommend that the meters are prepared individually for each type of sample.
- For situations where the water flow speed is high, bubbles are present or is flow is turbulent, we recommend that the sample is collected in a container first and then measured.
- Extremely clean, clear water samples may cause unstable measurement. In these cases please use the beads polishing kit.

Specifications

| Product Code | RC-31P-F | RC-31P-Q | | |
|----------------------------------|--|--|--|--|
| Measurement method | Polarography method | | | |
| Measurement object | Free residual chlorine | | | |
| Sample water (water conditions) | ity water & pool water (pH: 5.8~8.0, conductivity: mS/m (80μS/cm) or more Water from the tap (pH: 5.8~8.0, conductivity: (80μS/cm) or more | | | |
| Measuring range | Residual Chlorine: 0~2.00mg/L, Temperature: 0~45°C | | | |
| Repeatability | ± 0.05mg/L or less (at 25°C) Filtered water (by activated charcoal) with sodium hypochlorite added (DPD method value 0.5~1.0 mg/L) | ± 0.05mg/L or less (at 25°C) Tap water (DPD method value: 0.2~1.0 mg/L) | | |
| Temp. repeatabilty | ± 0.5 °C | | | |
| Response time | Within 90 seconds at 25°C (auto hold mode) | Within 90 seconds at 25°C. | | |
| Temp. compensation range | Automatic, 0~45°C | | | |
| Alignment function | Alignment with other measure | ed value from reference instrument. | | |
| Materials in contact with sample | Polyvinyl chloride, gold, silver, epoxy resin, ABS, silicone & chrome plated brass. | Polyvinyl chloride, gold, silver, epoxy resin, ABS, silicone & acrylic resin | | |
| Internal memory capacity | 1000 | data points | | |
| Interval function | Data recording at set intervals between 1 sec ~ 99 minutes, 59 seconds | | | |
| Waterproof construction | Immersion proof, IP67 for both sensor and meter with interface connections cover (30 minutes at 1m depth) | | | |
| External output | RS-232C interface equipped as standard for connection to PC or printer (available separately) | | | |
| Ambient Temp. and Humidity | 0~45°C, 90% RH or less (no condensation); 0~40°C if optional printer is attached | | | |
| Power source | Alkali or nickel hydride battery LR6 (AA size) x 2pcs | | | |
| Dimensions | Main body: approx. 68 (w) x 35 (h) x 173 (d) mm, Sensor: approx. 34 (max. dia.) x 111 (length) mm | Main body: 68 (w) x 35 (h) x 173 (d) mm, Sensor section (sensor & measuring cell): approx. 60(l) x 140(h) x 60(w) mm | | |
| Weight | Main body: approx. 280g (incl. batteries) Sensor: approx. 160g | ries) Main body: approx. 280g (incl. batteries) Sensor: approx. 510g | | |
| Standard accessories | Residual chloride sensor FCL-221CA x 1, Measuring container (0DG00003) x 1, Beads polishing kit (OIZ00005) x 1, Float ass'y (6288880K) x 1, "Simple Pack" Residual chlorine DPD test kit pack of 6 (143C472) x 1, Hand strap x 1, Instruction manual x 1, Dry battery (for test) x 2 | Residual chlorine sensor with measuring cell CLS-221AA x 1, Cathode polishing paper (6542660K) x 1, "Simple Pack" Residual chlorine DPD test kit pack of 6 (143C472) x 1, Hand strap x 1, Instruction manual x 1, Dry battery (for test) x 2 | | |

Consumables

| Description | Code | Description | Code |
|--|-----------|--|-----------|
| Residual chlorine electrode for container and throw-in measurement, cable length: 1m | FCL-221CA | Residual chlorine electrode for tap water, with measuring cell, cable length: 1m | CLS-221AA |
| Beads polishing kit | 0IZ00005 | Ceramic beads | 123G007 |

Options

| Description | Code | Description | Code |
|--|-----------|---|----------|
| Platinum electrode (for measurement of sample with high levels of combined chlorine) | FCL-240CA | External printer with cable (for long term data recording on paper) | EPS-P30 |
| Maintenance kit (with DPD check kit and electrode cleaning detergent) | 6288300K | Printer paper (20 rolls) | P000119 |
| RS232 connecting cable, 2m | 118N062 | Ink ribbon x 1 | ORD00001 |
| Carrying case with shoulder strap | 0DA00001 | Cable for external printer (suitable for EPS-G, EPS-R printers) | 118N061 |

International Operations:

DKK-TOA Corporation

29-10, 1-Chome, Takadanobaba, Shinjuku-ku, Tokyo 169-8648 Japan

Tel: +81-(0)3-3202-0225 Fax: +81-(0)3-3202-5685

Representative Office (Europe): DKK-TOA European Representative

St. Johns Innovation Centre, Cowley Rd., Cambridge CB4 0WS UK.

Tel: +44 (0)1223-526471 Fax: +44 (0)1223-709239

www.dkktoa.net www.toadkk.co.jp

Local Representative: